Treasurer's Report

Quarterly Strategy Meeting April 2025

Q1 Summary

Giving was \$588K

Up \$16K when compared to prior year

Net Spending was \$699K

 Down \$21K when compared to prior year (*additional payroll period in Q1 24)

Spending exceeded giving by \$111K

Through Q1 2024, spending exceeded giving by \$148K

Q1 Spending vs. Budget

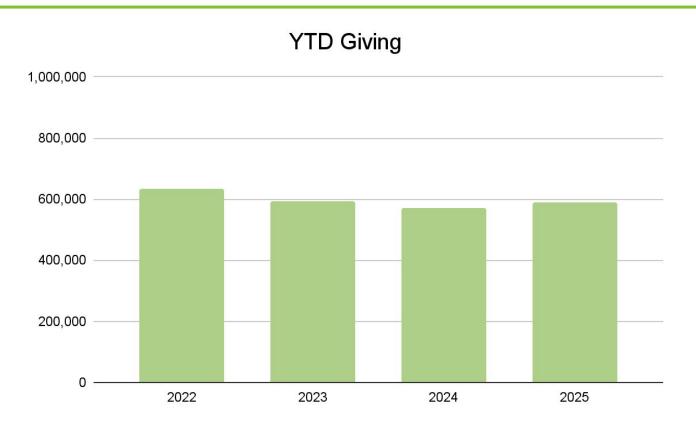
- Payroll Spend = \$314K
 - Budgeted Payroll = \$352K
 - Favorable Variance = \$38K
- Program Spend = \$385K
 - Budgeted Program = \$368K
 - Unfavorable Variance = (\$17K)
- Total Variance = \$21K less than Budget

Giving & Spending Summary History

YTD giving and spending summary

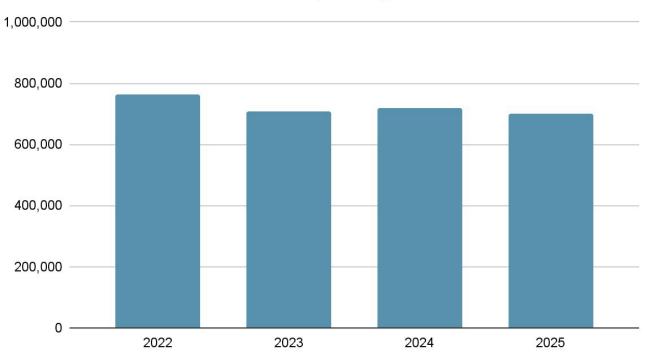
in thousands	2022		2023		2024		2025	
Giving	\$	635	\$	593	\$	572	\$	588
Spending	\$	(764)	\$	(708)	\$	(720)	\$	(699)
Net Surplus/(Deficit)	\$	(129)	\$	(115)	\$	(148)	\$	(111)

Giving History

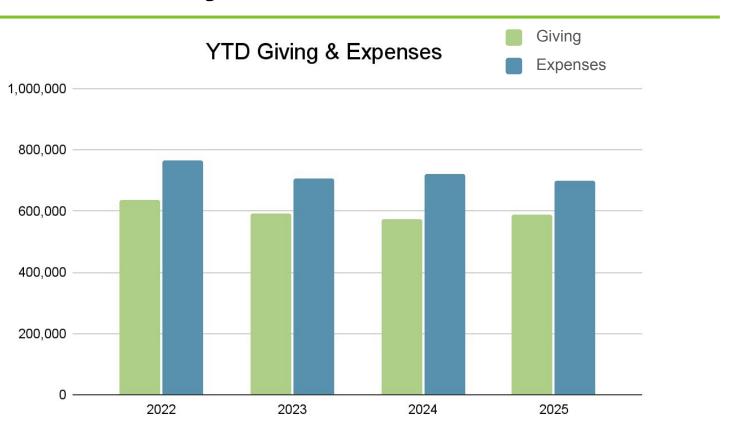


Net Spending History





Combined History



Net Funds as of March 31

C&M Operating Reserves: \$378K

- Other Categories: \$925K
 - Designated Funds (capital reserves, helping hand, etc.)
 - Short Term Missions
 - Bethesda/4-Plex/Warehouse
- Total: \$1.30M

Loan Details

Bethlehem Loan Details

- \$2.92M principal balance as of 3/31/2025
 - \$2M loan at interest rate of 3.2%
 - \$1M Bethesda loan at interest rate of 8.23%
- YTD reduction in principal was \$28K

Financial Summary

- During Q1, spending exceeded giving by \$111K.
- Giving and spending are very consistent with prior year trends.
- Operating cash reserves are in a strong position at 12% of the annual C&M budget.

Praise & Prayer

- Praise: For God's provision of stability in regards to finances and consistent, faithful stewardship of the property and expenses by the staff.
- Prayer: That God would grow giving and generosity at Bethlehem in 2025 and for wisdom in navigating Bethesda project throughout the year.

Questions?

To learn more of the financial details, please contact

Bryan Rohde, Treasurer or Scott Rebney, Director for Finance.